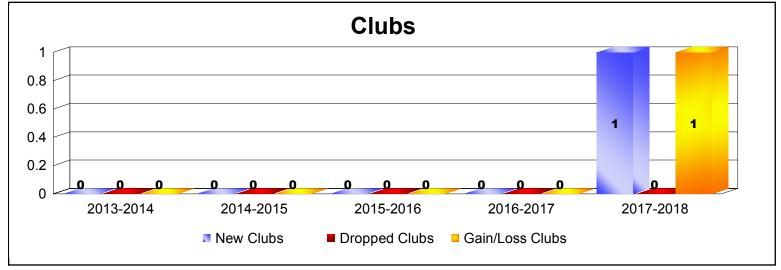
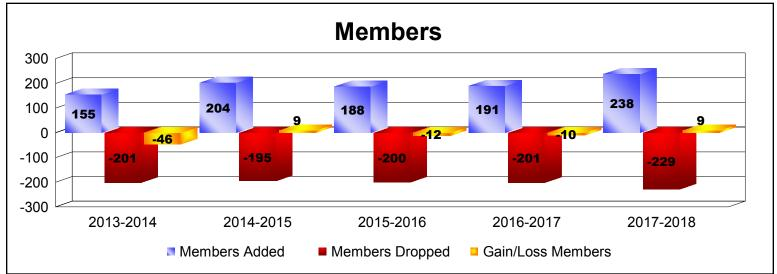
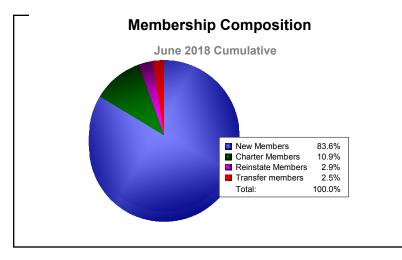
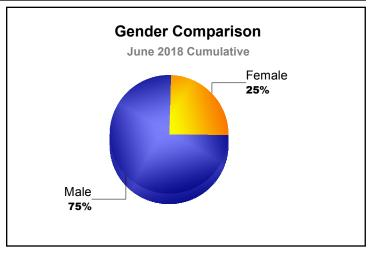
District 5M 7 As of June 2018 Cumulative

Year	New Clubs	Dropped Clubs	Gain/ Loss Clubs	New Members	Charter Members	Reinstate Members	Transfer Members	Total Member Added	Total Members Dropped	Gain/ Loss Members
2013-2014	0	0	0	142	0	6	7	155	-201	-46
2014-2015	0	0	0	189	0	8	7	204	-195	9
2015-2016	0	0	0	167	5	7	9	188	-200	-12
2016-2017	0	0	0	173	0	10	8	191	-201	-10
2017-2018	1	0	1	199	26	7	6	238	-229	9
Average	0	0	0	174	6	8	7	195	-205	-10









MBR0065 Page 1 of 1 8/27/2018 9:20:58AM